SHORT REPORT

Open Access



Eight tips for the implementation of the first licenced peanut allergy oral immunotherapy into clinical practice

Jay Portnoy¹, Christina E. Ciaccio², Janet Beausoleil³, George Du Toit^{4,5,6}, Stanley Fineman⁷, Stephen A. Tilles^{8*}, June Zhang⁹, Claire Lawrence¹⁰, Mohamed Yassine⁸ and S Shahzad Mustafa¹¹

Abstract

Background: Shared learnings from the early use of novel therapies can aid in their optimization. The recent introduction of peanut oral immunotherapy (peanut OIT; Palforzia [Peanut (*Arachis hypogaea*) Allergen Powder-dnfp]) for peanut allergy addresses a significant unmet need but also highlights the requirement for consideration of several factors by both prescribers and patients.

Objective: To provide guidance for prescribers of licenced peanut OIT to facilitate treatment delivery and improve outcomes.

Methods: Clinicians with experience of licenced peanut OIT (United States n = 6, United Kingdom n = 1) participated in a series of interviews and group discussions designed to elicit tips for successful implementation.

Results: Clinicians identified 8 tips that were considered the most relevant, practical, and impactful for prescribers of Peanut (Arachis hypogaea) Allergen Powder-dnfp: (1) preparing to provide treatment, (2) assessing the medical indication for treatment and (3) shared decision making, (4) staff education, (5) establishing office processes, (6) managing patient expectations and using anticipatory guidance, (7) optimising adherence and (8) maintaining flexibility throughout the treatment process. In addition, a range of supporting materials (e.g., checklists and action plans) are provided.

Conclusion: The introduction of a novel therapy often requires healthcare providers to modify or adopt practices to effectively employ the treatment. The provision of guidance based upon early real-world experiences of licenced peanut OIT may help inform clinical practice and improve treatment outcomes.

Keywords: Oral immunotherapy, Food allergy treatment, Peanut allergy, Peanut oral immunotherapy, Desensitization, Shared decision making, Allergy immunotherapy, Adherence, Implementation, Education

Introduction

Peanut allergy (PA) is among the most common food allergies, with a prevalence of approximately 2% in Western nations [1–5]. The increasing burden of illness

*Correspondence: stilles@aimmune.com

⁸ Aimmune Therapeutics, a Nestlé Health Science Company, 8000 Marina Blvd. Suite 300, Brisbane, CA 94005, United States

Full list of author information is available at the end of the article



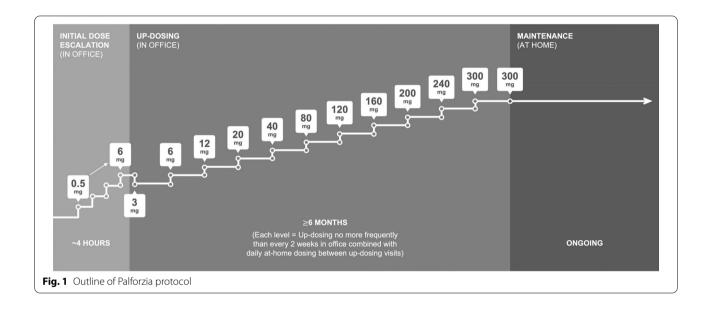
is substantial and well documented [6–8]. In 2020, the first treatment for the mitigation of allergic reactions to peanut was approved by the United States (US) Food and Drug Administration (FDA) [9], followed shortly by European Commission (EC) approval [10]. Palforzia[®] [Peanut (*Arachis hypogaea*) Allergen Powder-dnfp; defatted powder of *Arachis hypogaea* L., semen (peanuts); previously known as AR101; Aimmune Therapeutics, Brisbane, California, USA] is a licenced

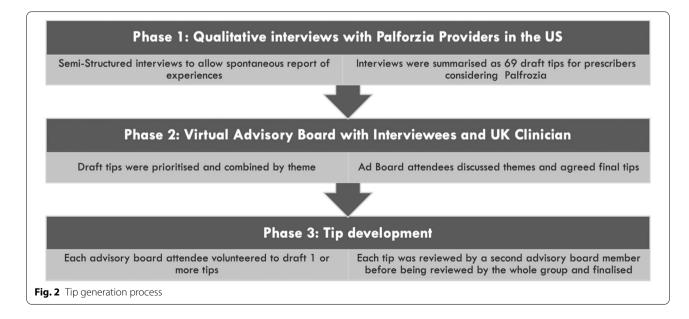
© The Author(s) 2022. **Open Access** This article is licensed under a Creative Commons Attribution 4.0 International License, which permits use, sharing, adaptation, distribution and reproduction in any medium or format, as long as you give appropriate credit to the original author(s) and the source, provide a link to the Creative Commons licence, and indicate if changes were made. The images or other third party material in this article are included in the article's Creative Commons licence, unless indicated otherwise in a credit line to the material. If material is not included in the article's Creative Commons licence and your intended use is not permitted by statutory regulation or exceeds the permitted use, you will need to obtain permission directly from the copyright holder. To view a copy of this licence, visit http://creativecommons.org/ficenses/by/4.0/. The Creative Commons Public Domain Dedication waiver (http://creativecommons.org/publicdomain/zero/1.0/) applies to the data made available in this article, unless otherwise stated in a credit line to the data.

peanut oral immunotherapy (peanut OIT) indicated for individuals aged 4–17 years with a confirmed PA diagnosis. Although there are several published reviews summarizing how to administer food OIT in everyday practice [11, 12], most allergists have not chosen to prescribe food OIT to their patients [13]. Several reasons for low adoption rates have been identified, including the time commitment and concerns about Palforzia's safety [14, 15]. Prescribing licenced peanut OIT involves introducing a new treatment paradigm for many prescribers (Fig. 1). Eight tips developed by early adopters and treatment pioneers are presented, highlighting the skills, logistical, and practical considerations required for implementation. Our goal is for these learnings to support implementation as licenced peanut OIT becomes more widely accessible across the US, the UK and beyond.

Methods

A summary of the methods employed to develop the tips is presented in Fig. 2. Further details of the methods are presented in Additional file 1.





Eight tips for the implementation of licenced peanut OIT into clinical practice

Eight tips for the implementation of licenced peanut OIT into clinical practice into the US, the UK and beyond are outlined below (Table 1).

Tip 1: prepare for providing licenced peanut OIT

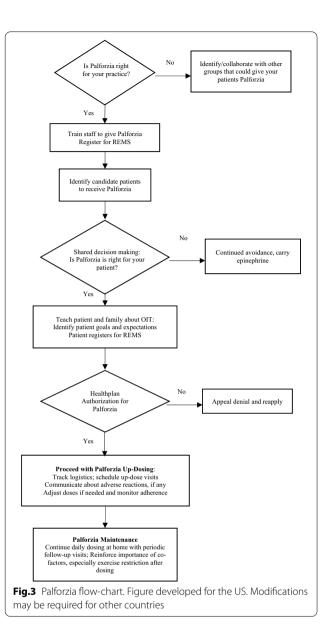
Before opting to offer licenced peanut OIT to patients, the provider should carefully consider the facilities, staffing, clinical experience, operational processes, time, and commitment required. In-office administration of OIT involves resources similar to those needed to perform an oral food challenge (OFC), including time, sufficient staff, office space, preparation to treat adverse events, and possibly hospital proximity [16]. In most practices, these perceived barriers can be overcome with proper preparation. Physicians who are already comfortable and whose office is equipped to conduct OFCs would be well suited to deliver licenced peanut OIT. A flowchart summarising the process is presented in Fig. 3.

Adequate staffing is needed to schedule patients, keep refrigerated office dose kits stocked, and order patient-specific doses. These include the initial dose escalation (IDE) card, subsequent up-dosing packs, and a final maintenance dose pack. The clinical team may involve other physicians (e.g., 24/7 call coverage), advanced practice providers to supervise the procedure, and nurses to prepare and administer doses and assess for reactions. In contrast to food OIT that is not FDA approved, with Palforzia there is no need for preparation of the allergen. Consideration of space and time is needed when assessing clinical facilities. The IDE takes three hours and is like an incremental food challenge. The 11 subsequent up-dosing visits require 60 min for monitoring.

It is also important for clinics administering licenced peanut OIT to be prepared for emergencies [17], including a health care provider with experience in recognizing and treating anaphylaxis and availability

 Table 1
 Eight Tips for the Implementation of Palforzia into clinical practice

- 2. Assess the medical indication for treatment
- 3. Shared decision making is essential
- 4. Education is key for staff
- 5. Establish processes to streamline treatment
- 6. Manage patient expectations and use anticipatory guidance
- 7. Optimize adherence
- 8. Be flexible—it's a marathon not a sprint



of epinephrine and other medications and equipment needed to treat severe systemic allergic reactions. Relatedly, providers and healthcare settings should prepare to follow all necessary precautions to minimize the risk of anaphylaxis with peanut OIT treatment as specified in respective licencing information. Requirements may vary depending on location. However, in the US, the FDA stipulates that the prescriber, healthcare setting and patient must enrol in a mandatory Risk Evaluation and Mitigation (REMS) program due to risk of a severe systemic allergic reaction (including anaphylaxis) [9]. The prescribers complete an attestation of their responsibilities [18], and the healthcare setting must be equipped to manage

^{1.} Prepare for providing Palforzia

anaphylaxis and have procedures in place to assure that patients are monitored during the IDE and each up-dosing visit. Similarly, in Europe and the UK a risk-management plan (RMP) was submitted to the European Medicines Agency (EMA) when Palforzia was undergoing marketing authorisation assessment. This plan provides a detailed description of the activities and interventions designed to identify, characterise, prevent or minimise risks relating to the medicine. The Palforzia RMP has a provision that educational risk minimisation materials must be provided to the health care professionals and patients caregivers to cover important safety information [19].

Tip 2: assess the medical indication for treatment

Confirmation of PA is essential before starting treatment. Diagnosis should be based on a clinical history suggestive of an IgE mediated reaction to peanut, accompanied by a positive peanut skin prick test and/or elevated peanut specific IgE and components [20]. Although it is not practical or necessary to perform an OFC on all patients before treatment initiation, a physician-supervised OFC should be considered if there is uncertainty regarding PA diagnosis, especially in an individual whose PA diagnosis is based on testing alone. There are multiple potential benefits to performing an OFC, including either confirming or refuting the diagnosis, establishing a threshold dose for clinical reactivity, and improved health-related quality of life, regardless of food challenge outcome [21].

Once a diagnosis is confirmed, additional patientspecific factors should be considered prior to treatment, including contraindications for OIT such as uncontrolled asthma or eosinophilic gastrointestinal disorders [9]. Relative contraindications to treatment may include certain chronic medical conditions (e.g. inflammatory bowel disease or mast cell disorders) and medications that may increase the risk of adverse events (e.g. beta blockers).

A previous history of severe systemic allergic reaction may be an important reason to pursue treatment with licenced peanut OIT. Patients with such histories were included in pivotal trials of Palforzia. However, individual practices may differ in their comfort level treating patients with a history of PA reactions involving significant hypotension or requiring intubation. Significant skin test reactivity or high levels of peanutspecific IgE are not contraindications to treatment, as these patients were included in the pivotal trials and their presence did not accurately predict success or failure with treatment [22]. Other factors to consider include details of a patient's living situation, anxiety, or projected adherence due to busy schedules, especially a significant commitment to after-school extracurricular activities. Since the characteristics of the ideal individual/family for treatment remains unknown, careful shared decision making is critical.

Tip 3: shared decision making is essential

As is the case with most new therapies, no one "right" answer exists as to whether one should undergo treatment. Shared decision making helps to balance risks and expected outcomes with patient preferences and values. Table 2 lists considerations that should be addressed during shared decision-making.

Providers should set aside time for a discussion between the patient, caregivers, and allergist that is not rushed and that may help the patient feel empowered to ask questions and engage in dialogue. For some patients and caregivers, telemedicine may be a useful platform for this encounter as it is easily accessible, allows for the involvement of additional caregivers, and can be done from the comfort of the child's home. Depending on the patient's age, an initial counseling visit with caregivers alone may be valuable. Providers should consider formalizing a workflow in which families carefully consider their options before signing required paperwork and prior to the pre-treatment visit.

Information offered by the provider should be easy to understand and available asynchronously. A form with frequently asked questions could be posted on the practice website and included with educational materials. Provider should consider creating or providing a video for patients to watch either in the office/clinic or on the practice website. Information should be reviewed with families regarding adverse events that may occur, especially gastrointestinal issues including throat itching, abdominal pain, vomiting, and symptoms consistent with the development of eosinophilic esophagitis, as well as the risk for anaphylaxis. A consent form should outline the above risks involved in the treatment.

Tip 4: education is key for staff

Staff education should ideally be standardized (e.g. checklist) to ensure that every patient receives the most important information (Table 3). Training should include how to identify treatment candidates, discuss goals of treatment, the pathophysiology of OIT, proper dose administration and monitoring, management of adverse reactions, dosing adjustments for missed doses, and how to advise patients regarding fever/illness, travel, sports, and other common questions. Providers should consider creating a frequently asked questions (FAQ) handout that can be consulted and updated as new questions are

Table 2 Considerations to address before starting OIT

Review lifestyle	Competitive sports and other extracurriculars	• May not increase heart rate for any reason including sports or other activity for 3 hours after dosing every day
	School schedule	 Will need to be carefully monitored by caregiver to ensure dose is taken daily
	Vacations and travel	 Up-dosing may be delayed by one or more weeks to accommodate travel or schoolwork
	Caregiver monitoring	Will need to be carefully monitored by caregiver for any reaction after every dose
	Transportation	 Legally authorized caregiver should provide transportation to clinic; adolescents should not attend alone
Clarify timing of daily dose	Early morning before school	• May require 5am wakeup
	 Immediately following school dismissal 	 activity, even when weather is nice
	• Dinnertime	Must remain awake for monitoring for 3 hours after dos
Understand goals	• Bite-safe	 Life-long daily dosing is required to remain bite safe
	• Free eat	 Free eating peanut containing foods may be possible for some but requires a monitored challenge in clinic before starting as well as careful explanation of risks
	• Remission	• No evidence currently exists that OIT induces remission, i.e. if daily dosing is stopped; protection may be lost
Review options for Mixing	• Yogurt	Consider other food allergies
	Ice cream	 Consider particular tastes of child
	• Guacamole	 Have multiple options available
	• Pudding	
	Applesauce	
	• Smoothie	
Review risk factors for systemic reactions	• Exercise (or any activity that increases heart rate)	Heart rate may not be elevated for 3 hours after each dose
	NSAID use	• OIT is likely not possible for those on chronic NSAIDS
	Menstruation	 Consider avoiding up-dosing appointments
	Hot showers	 Drinking water throughout the day, particularly on up-dose days is crucial
	Dehydration	 Each dose should be taken with a meal or substantial snack
	• Empty stomach	
Review medications that treat side effects	 Second generation H1 blocker 	• Patient should have at least one of each that is tolerated
	• H2 blocker	 Family should have on hand prior to starting
		 Correct dosing should be provided

identified and answered. A system for answering such questions should be established to ensure consistency.

Tip 5: establish processes to streamline treatment

Providers should consider establishing distinct processes for scheduling, tracking, and ordering supplies. Space and staffing should be considered when scheduling each visit, especially the IDE. Appropriately scheduling IDE visits at adequately spaced intervals can ensure there will be adequate space and staff as the number of individuals on treatment increase over time. It is imperative to allow for flexibility when scheduling visits for up-dosing, as patients may need to delay these visits due to illness or adverse reactions. Practices may find it beneficial to reserve specific days for licenced peanut OIT, or to "cohort" patients in groups.

An electronic medical record (EMR) can facilitate education, scheduling, documentation, and patient tracking. It may be useful to create OIT-specific progress note templates, visit type, and flowsheets to track dosing visits. Patients may also be given a log to record home dosing, symptoms etc., to review before each up-dose. Providers should consider implementing inventory management processes to track Office Dose Kit inventory, ensure doses are available for scheduled visits,

Table 3 Checklist of essential components of education

Counselling info	Counselling information		
\checkmark	Advise patient, parent, or guardian to read the FDA-approved patient labelling		
\checkmark	Advise patient, parent, or guardian that the patient should continue to follow a strict peanut-avoidance diet		
\checkmark	Advise patient, parent, or guardian that peanut OIT will not prevent allergic reactions to other foods to which they might be allergic		
\checkmark	Advise patient, parent, or guardian that peanut OIT may cause allergic reactions such as anaphylaxis. Teach them to recognize the signs and symptoms of anaphylaxis		
\checkmark	Patients should have injectable epinephrine and they should be instructed when and how to use it		
\checkmark	Inform the patient, parent, or guardian that the first dose of each dose level of peanut OIT must be administered in a health care setting under the supervision of a health care professional, and that after taking the dose, the patient will be monitored for signs and symptoms of an allergic reaction		
\checkmark	Instruct patient, parent, or guardian that patients with asthma should stop taking peanut OIT and contact their health care professional immediately if they have difficulty breathing or if their asthma gets worse		
\checkmark	The patient should consume the entire prepared mixture		
Dosing instruction	ons Advise patient, parent, or guardian		
\checkmark	The importance of taking each dose daily to avoid loss of treatment effect		
\checkmark	That each dose should be taken with a meal, at approximately the same time each day, preferably in the evening		
\checkmark	To observe the patient for at least 60 min after administering peanut OIT for an allergic reaction		
\checkmark	To contact their health care professional for advice on how to resume peanut OIT if more than 2 doses are missed		
	That the risk of an allergic reaction after peanut OIT may be increased in the presence of • Exercise or exposure to hot water • A medical illness such as a viral infection • Not eating for a day • Sleep deprivation • Use of nonsteroidal anti-inflammatory drugs such as aspirin or ibuprofen • Uncontrolled asthma • Alcohol consumption If one of these happens, it may be necessary temporarily to withhold or decrease the dose of peanut OIT		

and have semisolid food stocked in the office including choice of applesauce, yogurt, and pudding.

Other considerations such as prior authorization, insurance approval, and risk minimization programs (e.g. REMS in the US) will depend on local healthcare setting and licencing conditions.

Tip 6: manage patient expectations and use anticipatory guidance

Patients and caregivers must understand that peanut OIT is not a cure for PA. It is important to communicate to patients that they should continue to avoid peanut and to have an epinephrine autoinjector available, even when the patient reaches the maintenance dose. Finally, it is important to tell patients that long-term (at least several years) daily dosing is required to maintain the effect of treatment.

Patients and caregivers must understand they cannot 'adjust' or skip doses on their own, and that all up-dosing must take place in the office. Transient gastrointestinal symptoms occur in 85% of children treated with Palforzia [22]. Anticipatory guidance regarding these likely side effects (i.e. explaining prior to initiating treatment that mild allergic side effects indicate the medicine is working) may reduce patient-related anxiety, increase adherence, and moderate office call volume. Patients should already have been trained to use an epinephrine autoinjector and they should have an anaphylaxis action plan (Additional file 2). Patient instructions regarding the treatment of adverse reactions and dose adjustments before initiating treatment can decrease the potential for after-hours calls (Additional file 3).

There should be a plan in place to manage common side effects. H1 and H2 blockers are routinely used to manage side effects of OIT [23, 24], and families should know when to rely on these interventions to help with chronic symptoms, even if mild. Practices may also consider providing families with a formal side effect action plan, similar to an emergency action plan used to manage accidental ingestions (Additional file 1). For example, step one may include the initiation of a second-generation H1 blocker followed by an H2 blocker if symptoms fail to satisfactorily resolve. Step two may include delaying up-dose visits to monthly instead of biweekly as is commonly done in clinical practice when managing patients receiving other forms of allergen immunotherapy (e.g., aeroallergen or venom immunotherapy). Other written reminders may include increasing food intake with the therapeutic dose and staying hydrated throughout the course of therapy. Despite best efforts, not all side effects will be effectively treated or prevented and a clear mechanism for communication with practice providers 24 h a day, 7 days a week should be provided. Between anticipatory guidance and access to a practice provider, most patients and families should be able to successfully navigate the OIT journey.

Tip 7: optimize adherence

Patient adherence strategies fall into two categoriesmanaging taste aversion and attenuating co-factors that potentiate side effects. Patients normally have an inherent aversion to the taste of peanuts [25]. In addition, Palforzia contains inactive ingredients that have a distinct taste that some patients may find unpalatable. These can lead to discontinuation, missed doses, and, with older children, hiding doses, creating a false sense of security for the family-so parental supervision is important. Providers should be creative with semisolid food, for example, chocolate flavored foods or strong flavored foods such as salsa can mask the taste. Mixing with cold foods, such as ice cream can help. The temperature of foods can not only mask the taste but can also help with decreased local symptoms such as oral itching. Drinking fluids afterwards may also decrease side effects by reducing deposition on the oral mucosa and esophagus. Due to taste aversion, side effects, and fear of peanuts, dosing can lead to a daily stressful event for the family, thus, finding ways to make it a positive and rewarding experience is essential.

It is crucial to adhere to a 3-h post-dose exercise restriction, take doses after a full meal, ensure adequate hydration, and avoid factors that increase heart rate and/or body temperature (e.g., hot showers/bath, playing physical video games). Other cofactors such as NSAIDs and alcohol also have the potential to increase adverse reactions. Parents should monitor the effects of menstruation, stress, anxiety, and sleep deprivation and should ensure asthma and allergic rhinitis are well controlled [26, 27].

Tip 8: be flexible—it's a marathon, not a sprint

The dosage schedule recommended for licenced peanut OIT has been extensively tested and generally is successful, however, it can be modified if needed. As with other immunotherapies, remaining flexible and personalizing the therapy to the individual is essential. Personalizing the dosing and schedule will likely lead to a lower incidence of allergic reactions and other adverse events in real-world practice compared to clinical trials. Allergists are uniquely equipped to handle this dynamic process given their long-standing experience with subcutaneous immunotherapy (SCIT).

Moving through up-dosing at a conservative pace can benefit the practice and the patient [14]. Although families may be tempted to "sprint" to maintenance dosing, current evidence does not support this as desirable or necessary, and prescribing information allows prescriber discretion, as long as up-dosing intervals are at least 2 weeks. Unlike SCIT, since patients are dosing their immunotherapy daily, up-dosing reactions should not increase if visits are extended; rather, extending the time interval between up-dosing visits allows for longer exposure to a given dose level, which may improve tolerability to the next dose level.

Although improved safety with longer up-dosing intervals has not been proven, evidence supports that immunomodulation is ongoing before the maintenance dose is achieved, even at stable lower doses [22]. Careful observation of increasing gastrointestinal side effects including mouth tingling and stomach discomfort serve as useful guides to delay up-dosing. A child who experiences a stomachache despite pretreatment with H1 and H2 blockade may benefit from a several-week "pause" where the same dose is taken at a constant or lower daily for longer than 2 weeks to allow symptoms to clear before an attempt is made to up-dose again. Additionally, a patient may simply prefer, for lifestyle accommodation, to up-dose monthly or every other month. For example, patients who are traveling long distances to see a provider may choose to space out intervals to make travel time more tolerable, or patients who have difficulty catching up after missing school may choose to up-dose only on school holidays.

Discussion

Recent advances in the treatment of PA have led to the first FDA and EC-approved treatment for the mitigation of allergic reactions to peanut. While many children and adolescents with PA stand to benefit from licenced peanut OIT, the adoption of any new therapy requires careful thought about the skills, logistical and practical considerations required for successful implementation.

This project brought together clinicians from a range of practice settings, clinicians with and without experience of OIT for foods other than peanut, and clinicians with and without experience of Palforzia in clinical trials. All but one of the clinicians were located in the US, reflecting the landscape of licenced peanut OIT implementation at the time of the advisory board. While the inclusion of prescribers based predominantly in the US may be considered a limitation, we believe that the majority of the tips presented are relevant and of value to prescribers beyond the US and the UK. As Palforzia becomes more widely available outside of the US, it is important to consider how the tips presented in this report can be adapted to be applicable in a range of healthcare settings and locations. For example, there may be differences in requirements for prior authorization, insurance approval, and risk minimization programs. In this manuscript we do not elaborate on forms of OIT that are not yet approved by the FDA or EC. For example, some allergists may elect to offer licenced OIT for PA alongside tree nuts, egg, and milk for patients with those allergies. Our intent is not to neglect these other OIT practices, but rather to complement them with information specific to licenced peanut OIT while referring interested readers to prior reviews for descriptions of un-approved forms of OIT [11, 12].

We hope that these tips will assist a wide range of potential prescribers to offer licenced peanut OIT. In addition to benefitting patients and families who have for so long endured the burden of untreated food allergies, providing successful OIT treatment in a clinical practice can be a source of profound professional satisfaction, and it is our hope that this manuscript will help facilitate the safe addition of Palforzia into routine allergy practice.

Abbreviations

EMR: Electronic medical record; FDA: Food and Drug Administration; IDE: Initial dose escalation; OFC: Oral food challenge; OIT: Oral immunotherapy; PA: Peanut allergy; REMS: Risk Evaluation and Mitigation Strategy; SCIT: Subcutaneous immunotherapy; US: United States; UK: United Kingdom.

Supplementary Information

The online version contains supplementary material available at https://doi. org/10.1186/s13223-022-00671-5.

Additional file 1: Methods

Additional file 2: Example food allergy action plan (source: Children's Mercy Hospital)

Additional file 3: Palforzia dosing instructions to send home with patients

Acknowledgements

The authors would like to express their appreciation to Sarah M Donelson, Paul Swinburn and Sarah Acaster for their support and valuable input into the project. We also thank Gemma Al-Jassar who provided research support for the tip elicitation process and advisory panel.

Authors' contributions

JP, ST, MY, and CL, contributed to the conception and design of the project. JP, CC, JB, GDT, SF, SSM, JZ and CL were involved in the acquisition of data (tip development) and drafting of the article. All authors reviewed the article critically for important intellectual content, gave final approval of the version to be published, and agree to be accountable for all aspects of the work related to its accuracy or integrity. All authors read and approved the final manuscript.

Funding

This research was sponsored by Aimmune Therapeutics, a Nestlé Health Science company.

Availability of data and materials

Data sharing is not applicable to this article as no datasets were generated or analysed during the current study.

Declarations

Ethics approval and consent to participate

Not applicable.

Consent for publication

Not applicable.

Competing interests

Dr. Portnoy served on an advisory board for Aimmune Therapeutics. Dr. Ciaccio has served on an advisory boards for Aimmune Therapeutics. Dr. Beausoleil served on an advisory board for Aimmune Therapeutics. Dr. du Toit served on an advisory board for Aimmune Therapeutics. Dr. du Therapeutics Scientific Board Member, an Aimmune Symposium Speaker, and a clinical Investigator on ARC 008, 004, and 005 Trials. Dr. Fineman served on an advisory board for Aimmune Therapeutics, has conducted clinical research with Aimmune Therapeutics, Alladapt, and DBV, and speakers bureau for Taketa, and Biocryst. Dr. Mustafa served on an advisory board for Aimmune Therapeutics and speakers bureau for Genentech, Regeneron, GSK, AstraZeneca, CSL Behring. Dr. Zhang served on an advisory board for Aimmune Therapeutics. Dr. Tilles and Dr. Yassine are employees of Aimmune Therapeutics, a Nestlé Health Science company. Acaster Lloyd Consulting was paid a fixed fee by Aimmune Therapeutics for their role in the design and execution of the study.

Author details

¹Section of Allergy, Asthma & Immunology. Children's Mercy Hospital, Kansas City, MO, United States. ²Section of Allergy/Immunology and Pediatric Pulmonology, The University of Chicago, Chicago, IL, United States. ³Division of Allergy and Immunology, The Children's Hospital of Philadelphia, Philadelphia, United States. ⁴Department of Women and Children's Health (Pediatric Allergy, School of Life Course Sciences, Faculty of Life Sciences and Medicine, King's College London, London, UK. ⁵Guy's and St Thomas' National Health Service Foundation Trust and King's College London National Institute for Health Research Biomedical Research Centre Translational Bioinformatics Platform, Guy's Hospital, London, UK. ⁶Children's Allergy Service, Evelina London Children's Hospital, Guy's and St Thomas' Hospital, London, UK. ⁷Division of Allergy & Immunology, Emory University School of Medicine, Atlanta Allergy & Asthma, GA, Atlanta, United States. ⁸Aimmune Therapeutics, a Nestlé Health Science Company, 8000 Marina Blvd. Suite 300, Brisbane, CA 94005, United States. ⁹Latitude Food Allergy Care, Redwood City, CA, United States. ¹⁰Acaster Lloyd Consulting Ltd, London, UK. ¹¹Division of Allergy, Immunology, and Rheumatology Rochester Regional Health, School of Medicine and Dentistry, University of Rochester, Rochester, United States.

Received: 10 December 2021 Accepted: 13 March 2022 Published online: 09 May 2022

References

- Tham EH, Leung DYM. How different parts of the world provide new insights into food allergy. Asthma Immunol Res. 2018. https://doi.org/10. 4168/aair.2018.10.4.290.
- Gupta RS, Warren CM, Smith BM, Blumenstock JA, Jiang J, Davis MM, et al. The public health impact of parent-reported childhood food allergies in the United States. Pediatrics. 2018. https://doi.org/10.1542/peds. 2018-1235.
- Mahr TA, Lieberman JA, Haselkorn T, Damle V, Ali Y, Chidambaram A, et al. Characteristics of peanut allergy diagnosis in a us health care claims database (2011–2017). J Allergy Clin Immunol Pract. 2020. https://doi. org/10.1016/j.jaip.2020.12.020.
- Nwaru BI, Hickstein L, Panesar SS, Roberts G, Muraro A, Sheikh A. Prevalence of common food allergies in Europe: A systematic review and meta-analysis. Allergy. 2014. https://doi.org/10.1111/all.12423.
- Lieberman JA, Gupta RS, Knibb RC, Haselkorn T, Tilles S, Mack DP, et al. The global burden of illness of peanut allergy: a comprehensive literature review. Allergy Eur J Allergy Clin Immunol. 2020. https://doi.org/10.1111/ all.14666.
- DunnGalvin A, Gallop K, Acaster S, Timmermans F, Regent L, Schnadt S, et al. APPEAL-2: A pan-European qualitative study to explore the burden of peanut-allergic children, teenagers and their caregivers. Clin Exp Allergy. 2020. https://doi.org/10.1111/cea.13719.
- Wang J, Johnston DT, Lieberman JA, Birchwood C, Acaster S, de Vries J, et al. Impact of peanut allergy on quality of life: baseline results from PALISADE, a Phase 3, double-blind, placebo-controlled trial for AR101 oral immunotherapy. J Allergy Clin Immunol. 2019. https://doi.org/10.1016/j. jaci.2018.12.471.
- Nowak-Wegrzyn A, Hass S, Tilles S, Donelson S, Robison D, Norrett K, et al. Peanut allergy burden survey: impact of peanut allergy on global quality of life in adolescent patients. J Allergy Clin Immunol. 2020. https://doi. org/10.1016/j.jaci.2019.12.470.
- U.S. Food and Drug Administration. PALFORZIA | FDA. https://www.fda. gov/vaccines-blood-biologics/allergenics/palforzia. Accessed 15 Sep 2020.
- European Medicines Agency. SUMMARY OF PRODUCT CHARACTERISTICS: PALFORZIA. 2020. https://www.ema.europa.eu/en/ documents/assessment-report/palforzia-epar-public-assessment-report_ en.pdf. Accessed 16 Feb 2022.
- Wasserman RL, Factor J, Windom HH, Abrams EM, Begin P, Chan ES, et al. An approach to the office-based practice of food oral immunotherapy. J Allergy Clin Immunol Pract. 2021. https://doi.org/10.1016/j.jaip.2021.02. 046.
- Leonard SA, Laubach S, Wang J. Integrating oral immunotherapy into clinical practice. J Allergy Clin Immunol. 2021. https://doi.org/10.1016/j. jaci.2020.11.011.
- Greenhawt MJ, Vickery BP. Allergist-reported trends in the practice of food allergen oral immunotherapy. J allergy Clin Immunol Pract. 2015. https://doi.org/10.1016/j.jaip.2014.06.023.
- Patrawala M, Shih J, Lee G, Vickery B. Peanut Oral Immunotherapy: a current perspective. Curr Allergy Asthma Rep. 2020. https://doi.org/10. 1007/s11882-020-00908-6.
- Patrawala S, Ramsey A, Capucilli P, Tuong L-A, Vadamalai K, Mustafa SS. Real-world adoption of FDA-approved peanut oral immunotherapy with Palforzia. J Allergy Clin Immunol Pract. 2022. https://doi.org/10.1016/j.jaip. 2021.12.022.
- 16. Greiwe J, Oppenheimer J, Bird JA, Fleischer DM, Pongracic JA, Greenhawt M. AAAAI work group report: trends in oral food challenge practices

among allergists in the United States. J Allergy Clin Immunol Pract. 2020. https://doi.org/10.1016/j.jaip.2020.07.035.

- Bird JA, Leonard S, Groetch M, Assa A, Cianferoni A, Clark AS, et al. Conducting an oral food challenge: an update to the adverse reactions to foods committee work group report. J Allergy Clin Immunol Pract. 2009. https://doi.org/10.1016/j.jaip.2019.09.029.
- Aimmune Therapeutics INC. PALFORZIA REMS. https://www.palforziar ems.com/#Main. Accessed 3 Mar 2021.
- Aimmune Therapeutics. Educational Risk Minimisation Materials. https:// www.aimmune.co.uk/healthcare-professionals. Accessed 16 Feb 2022.
- Greenhawt M, Shaker M, Wang J, Oppenheimer JJ, Sicherer S, Keet C, et al. Peanut allergy diagnosis: a 2020 practice parameter update, systematic review, and GRADE analysis. J Allergy Clin Immunol. 2020. https://doi.org/ 10.1016/j.jaci.2020.07.031.
- Van Der Velde JL, Flokstra-De Blok BMJ, De Groot H, Oude-Elberink JNG, Kerkhof M, Duiverman EJ, et al. Food allergy-related quality of life after double-blind, placebo-controlled food challenges in adults, adolescents, and children. J Allergy Clin Immunol. 2012. https://doi.org/10.1016/j.jaci. 2012.05.037.
- 22. Vickery BP, Vereda A, Casale TB, Beyer K, Du TG, Hourihane JO, et al. AR101 oral immunotherapy for peanut allergy. N Engl J Med. 2018. https://doi.org/10.1056/NEJMoa1812856.
- Begin P, Chinthrajah RS, Nadeau KC. Oral immunotherapy for the treatment of food allergy. Hum Vaccin Immunother. 2014. https://doi.org/ 10.4161/hv.29233.
- Jagdis A, Berlin N, Barron C, Giruparajah M, Leader N, Maclachlan S, et al. Effect of ketotifen premedication on adverse reactions during peanut oral immunotherapy. Allergy Asthma Clin Immunol. 2014. https://doi.org/ 10.1186/1710-1492-10-36.
- Wasserman RL, Hague AR, Pence DM, Sugerman RW, Silvers SK, Rolen JG, et al. Real-world experience with peanut oral immunotherapy: lessons learned from 270 patients. J Allergy Clin Immunol Pract. 2019. https://doi. org/10.1016/j.jaip.2018.05.023.
- Varshney P, Steele PH, Vickery BP, Bird JA, Thyagarajan A, Scurlock AM, et al. Adverse reactions during peanut oral immunotherapy home dosing. J Allergy Clin Immunol. 2009. https://doi.org/10.1016/j.jaci.2009. 09.042.
- 27. Niggemann B, Beyer K. Factors augmenting allergic reactions. Allergy. 2014. https://doi.org/10.1111/all.12532.

Publisher's Note

Springer Nature remains neutral with regard to jurisdictional claims in published maps and institutional affiliations.

Ready to submit your research? Choose BMC and benefit from:

- fast, convenient online submission
- thorough peer review by experienced researchers in your field
- rapid publication on acceptance
- support for research data, including large and complex data types
- gold Open Access which fosters wider collaboration and increased citations
- maximum visibility for your research: over 100M website views per year

At BMC, research is always in progress.

Learn more biomedcentral.com/submissions

